Presentation Instructions

Who is this presentation for?

The trainer and learners.

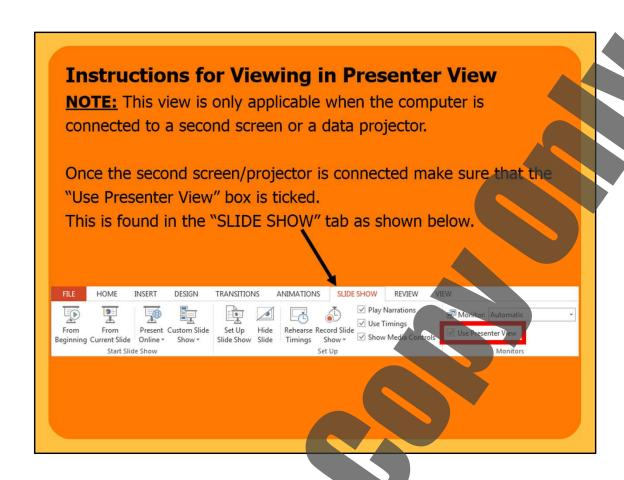
What is in this Presentation?


- Course information that matches the Learner Guide content.
- · Review questions and model answers.
- Slides contain summarised content, with full notes and information for the trainer, visible when the slide show is shown in "Presenter View" (see instructions on next slide).
- Use this presentation to support and reinforce the training information from the Learner Guide.

What do you need to do before you use it for the first time?

- 1. Rebrand the presentation.
- 2. Review the presentation as part of your validation process.









Training Presentation Sections

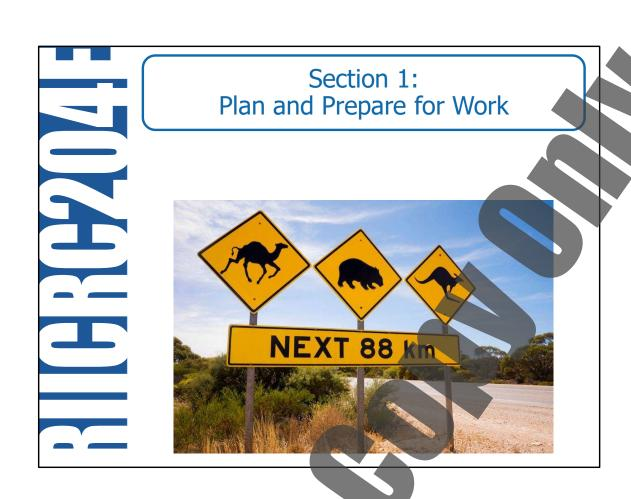
Click on a box to go to that section.



Section 1: Plan and Prepare for Work



Section 2: Install and Maintain Roadside Fixtures



1.1 Introduction

These materials are based on the national unit of competency RIICRC204E Install and Maintain Roadside Fixtures.

You will learn about:

- Planning and preparing for the job.
- Installing and maintaining roadside fixtures.
- Cleaning up the work area after the job is finished.



These materials are based on the national unit of competency RIICRC204E Install and Maintain Roadside Fixtures.

You will learn about:

- Planning and preparing for the job.
- Installing and maintaining roadside fixtures.
- Cleaning up the work area after the job is finished.

1.1.1 What are Roadside Fixtures?

Roadside fixtures include:

- Guide posts.
- Guardrails.
- Roadside fencing.
- Street signs and lights.
- Traffic hazard signs.
- Speed signs.
- Destination signs.
- Information signs.
- Tourist signs.
- Supportive framework or structures (poles and posts).



Roadside fixtures include:

- Guide posts.
- Guardrails.
- Roadside fencing
- Street signs and lights.
- Traffic hazard signs.
- Speed signs.
- Destination signs.
- Information signs.
- Tourist signs.
- Supportive framework or structures (poles and posts).

1.2 Working Safely

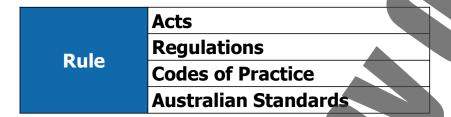
You must follow all safety rules and instructions when performing any work. If you are not sure about what you should do, ask your boss or supervisor. They will tell you what you need to do and how to do it in a safe way.



You must follow all safety rules and instructions when performing any work. If you are not sure about what you should do, ask your boss or supervisor. They will tell you what you need to do and how to do it in a safe way.

1.2.1 Health and Safety Rules

Every workplace has to follow laws and rules to keep everyone safe. There are 4 main types:



Every workplace has to follow laws and rules to keep everyone safe. There are 4 main types:

Rule and Explanation

Acts - There are laws that you have to follow.

Regulations – These explain what the law means.

Codes of Practice There are instructions on how to follow the law, based on industry standards.

Australian Standards – These tell you what the minimum requirement is for a job, product or hazard. Roadside signage is governed by Australian Standard AS1472 – Traffic control for works on roads, and all construction sites must abide by these standards.

1.2.1 Health and Safety Rules

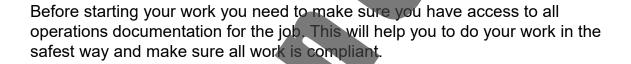
Some states use OHS laws, and other states use WHS laws. They both talk about the same thing, but use different words or names for people. If you have any questions about safety rules you should talk to your boss or supervisor.

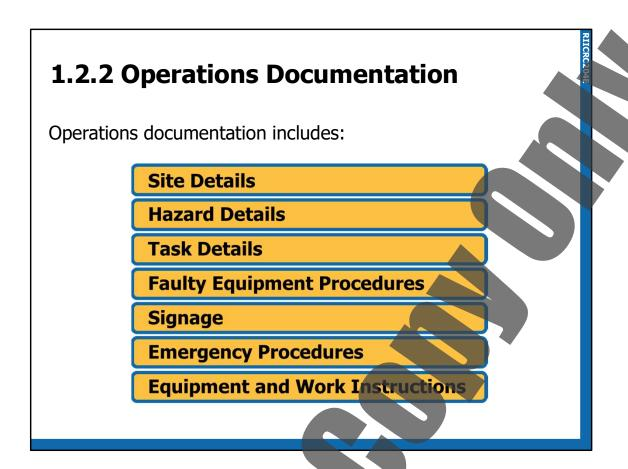


Some states use OHS laws, and other states use WHS laws. They both talk about the same thing, but use different words or names for people. If you have any questions about safety rules you should talk to your boss or supervisor.

1.2.2 Operations Documentation


Before starting your work you need to make sure you have access to all operations documentation for the job. This will help you to do your work in the safest way and make sure all work is compliant.





Operations documentation includes:

- Site Details The information and safety requirements of the workplace environment (where you will be working).
- ◆ Hazard Details Any hazards in the work area or related to the work area. This could also include instructions on how to handle dangerous or hazardouş materials.
- ◆ Task Details Instructions of what the work is or what you will be doing (this includes diagrams or plans). Also instructions on how to safely do the job.
- Faulty Equipment Procedures Isolation procedures to follow or forms to fill out.
- Signage Site signage tells you what equipment you need to have, or areas that are not safe to be in.
 - **Emergency Procedures –** Instructions on what to do in an emergency situation, for example if there is a fire, accident or emergency where evacuation or first aid is needed.
- Equipment and Work Instructions Details of how to operate plant



1.2.3 How to Keep Everyone Safe

WHS law says that all companies and workers need to keep themselves and other people safe while they work. This is called a duty of care. To keep yourself and other workers safe you need to:

- Follow your instructions.
- Follow all workplace rules.
- Make sure all equipment is safe to use.
- Carry out your work safely.
- Report any problems.

If you think something is dangerous tell your boss or supervisor as soon as possible.



WHS law says that all companies and workers need to keep themselves and other people safe while they work. This is called a duty of care.

To keep yourself and other workers safe you need to:

- Follow your instructions.
- Follow all workplace rules
- Make sure all equipment is safe to use.
- Carry out your work safely.
- Report any problems.

If you think something is dangerous tell your boss or supervisor as soon as possible.

1.2.3 How to Keep Everyone Safe

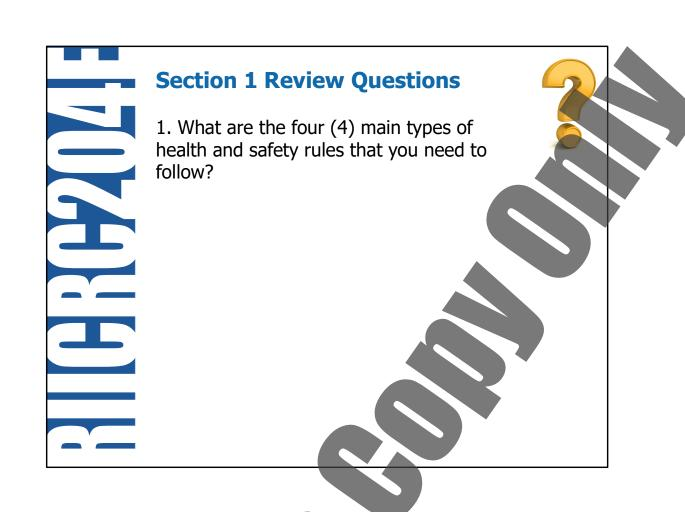
Your worksite will also have instructions for working safely including:

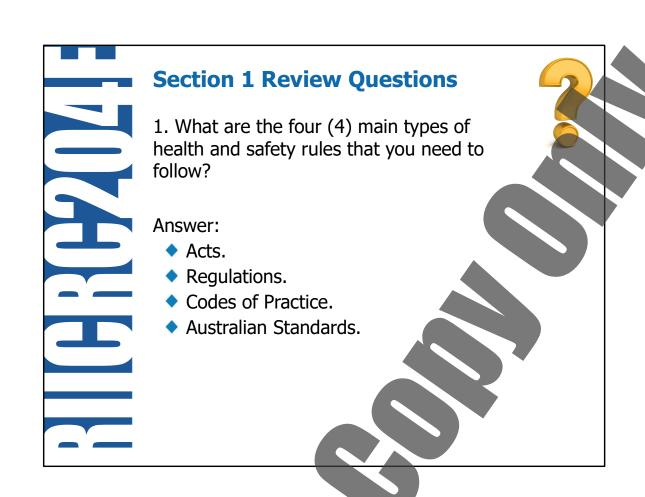
- Emergency procedures, including using fire fighting equipment, first aid and evacuation.
- Handling hazardous materials.
- Safe operating procedures.
- Personal protective clothing and equipment.
- Safe use of tools and equipment.

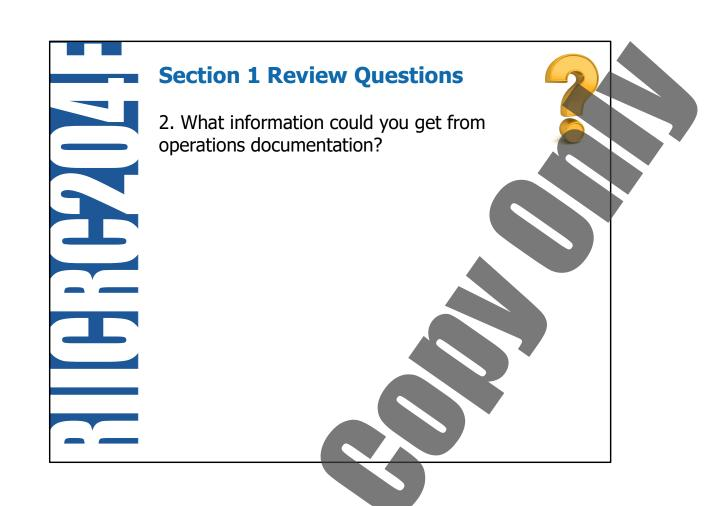


Your worksite will also have instructions for working safely including:

- Emergency procedures, including using fire fighting equipment, first aid and evacuation.
- Handling hazardous materials.
- Safe operating procedures.
- Personal protective clothing and equipment.
- Safe use of tools and equipment.









Section 1 Review Questions

2. What information could you get from operations documentation?

Answer may include but is not limited to

- Site details.
- Hazard details.
- Task details.
- Faulty equipment procedures.
- Signage.
- Emergency procedures.
- Equipment and work instructions.



1.3 Work Instructions

You need to be clear about what work you will be doing. Make sure you have everything about the job written down before you start. This includes what you will be doing, how you will be doing it and what equipment you will be using.

Make sure you have all of the details about where you will be working. For example:

- The Site.
- The Weather.
- Facilities and Services.
- Traffic.
- Hazards.



You need to be clear about what work you will be doing. Make sure you have everything about the job written down before you start. This includes what you will be doing, how you will be doing it and what equipment you will be using.

Make sure you have all of the details about where you will be working. For example:

- ◆ The Site Is there clear access for all equipment? Are there buildings, structures, facilities or traffic in the way?
- ◆ The Weather Is there wind, rain or other bad weather? Is it too dark?
- Facilities and Services Are there power lines or underground services to think about?
- Traffic Are there people, vehicles or other equipment in the area that you need to think about? Do you need to get them redirected? Do you need barriers, signs or traffic controllers?
- Hazards Are there dangerous materials to work around or think about? Will you be working close to traffic or machinery?

1.3 Work Instructions

You also need to make sure you have all of the details about the kind of work you will be doing:

- The Task.
- Equipment and Materials.
- Communications.
- Procedures and Rules.



You also need to make sure you have all of the details about the kind of work you will be doing:

- ◆ The Task What type of roadside fixtures will be worked on? Are they easily accessible? Will you be working as part of a team?
- ◆ Equipment and Materials What type of equipment will be used? How big is it? How much room does it need?
- ◆ Communications How are you going to communicate with other workers?
- ◆ Procedures and Rules Do you need any special permits or licences?
 Are there site rules that affect the way you will do the work?